How to: Activate the GluCurve after applying ALRT covetrus





Notes

- The Calibration Code on the Applicator package must be provided to the patient to activate
- Returning GluCurve patients can skip to step 5 of section 2 "Pet owner portion" since they are already registered In the Veterinary Portal and in the GluCurve App

Veterinarian portion

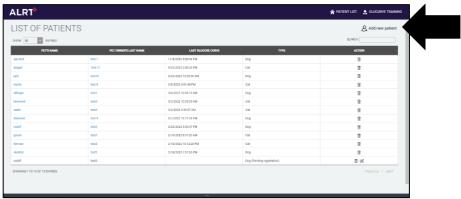
Go to www.GluCurve.com, returning veterinarians can enter username and password then click log in



If this is your clinic's first time using a GluCurve Pet CGM, click sign up and create a free account



Click add new patient and fill out the patient registration form to add them to your Veterinarian Portal



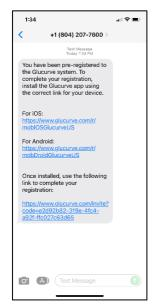
The pet owner will receive an email or text with instructions to pair bluetooth and complete activation, they will need the Calibration Code from the Applicator package.

How to: Activate the GluCurve after applying ALRT covetrus





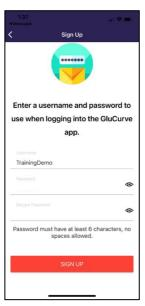
Pet owner portion



Pet owner will receive text/email with link to download the GluCurve App. Once downloaded, ensure Bluetooth is enabled then return to text/email and click the registration link.



The registration link will take the pet owner into the GluCurve App to a "Pet Information" screen. Confirm information and click continue. If the pet information screen isn't displayed, hard close the GluCurve App and re-click the registration link



Pet owners will create a username and password that will be used for this specific

Credentials may need to be shared with others.



Pet owner will be asked to accept terms and conditions of use and privacy policy to continue.



1:37

Provide 4-digit Calibration Code found on Applicator package and click Start. Must be within 5-10 feet of CGM. Select the Bluetooth Transmitter **serial number** located on the bottom of the GluCurve Pet CGM box.



Activation is complete and the pet can be sent home. Glucose levels will start being displayed in 120 minutes.



More information



Access the following resources for the GluCurve Pet CGM at www.GluCurve.Com/Help:

- How to: Apply the GluCurve on a Pet
- How to: Activate the GluCurve after applying
- How to: Troubleshoot the GluCurve
- How to: Use the Veterinary Web Portal
- How to: Use the GluCurve app for iOS and Android
- Help Videos
- FAQs and More